Hidden resilience and adaptive dynamics of the global online hate ecology

N. F. Johnson¹*, R. Leahy¹, N. Johnson Restrepo¹, N. Velasquez², M. Zheng³, P. Manrique³, P. Devkota⁴ & S. Wuchty⁴

Online hate and extremist narratives have been linked to abhorrent real-world events, including a current surge in hate crimes¹⁻⁶ and an alarming increase in youth suicides that result from social media vitriol⁷; inciting mass shootings such as the 2019 attack in Christchurch, stabbings and bombings⁸⁻¹¹; recruitment of extremists¹²⁻¹⁶, including entrapment and sex-trafficking of girls as fighter brides¹⁷; threats against public figures, including the 2019 verbal attack against an anti-Brexit politician, and hybrid (racistanti-women-anti-immigrant) hate threats against a US member of the British royal family¹⁸; and renewed anti-western hate in the 2019 post-ISIS landscape associated with support for Osama Bin Laden's son and Al Qaeda. Social media platforms seem to be losing the battle against online hate^{19,20} and urgently need new insights. Here we show that the key to understanding the resilience of online hate lies in its global network-of-network dynamics. Interconnected hate clusters form global 'hate highways' that-assisted by collective online adaptations-cross social media platforms, sometimes using 'back doors' even after being banned, as well as jumping between countries, continents and languages. Our mathematical model predicts that policing within a single platform (such as Facebook) can make matters worse, and will eventually generate global 'dark pools' in which online hate will flourish. We observe the current hate network rapidly rewiring and self-repairing at the micro level when attacked, in a way that mimics the formation of covalent bonds in chemistry. This understanding enables us to propose a policy matrix that can help to defeat online hate, classified by the preferred (or legally allowed) granularity of the intervention and top-down versus bottom-up nature. We provide quantitative assessments for the effects of each intervention. This policy matrix also offers a tool for tackling a broader class of illicit online behaviours^{21,22} such as financial fraud.

Current strategies to defeat online hate tend towards two ends of the scale: a microscopic approach that seeks to identify 'bad' individual(s) in the sea of online users^{1,14,16}, and a macroscopic approach that bans entire ideologies, which results in allegations of stifling free speech²³. These two approaches are equivalent to attempts to try to understand how water boils by looking for a bad particle in a sea of billions (even though there is not one for phase transitions²⁴), or the macroscopic viewpoint that the entire system is to blame (akin to thermodynamics²⁴). Yet, the correct science behind extended physical phenomena²⁴ lies at the mesoscale in the self-organized cluster dynamics of the developing correlations, with the same thought to be true for many social science settings^{25–27}.

A better understanding of how the ecology of online hate evolves could create more effective intervention policies. Using entirely public data from different social media platforms, countries and languages, we find that online hate thrives globally through self-organized, mesoscale clusters that interconnect to form a resilient network-of-networks of hate highways across platforms, countries and languages (Fig. 1). Our mathematical theory shows why single-platform policing (for example, by Facebook) can be ineffective (Fig. 2) and may even make things worse. We find empirically that when attacked, the online hate ecology can quickly adapt and self-repair at the micro level, akin to the formation of covalent bonds in chemistry (Fig. 3). We leave a detailed study of the underlying social networks to future work because our focus here is on the general cross-platform behaviour. Knowledge of these features of online hate enables us to propose a set of interventions to thwart it (Fig. 4).

Our analysis of online clusters does not require any information about individuals, just as information about a specific molecule of water is not required to describe the bubbles (that is, clusters of correlated molecules) that form in boiling water. Online clusters such as groups, communities and pages are a popular feature of platforms such as Facebook and VKontakte, which is based in central Europe, has hundreds of millions of users worldwide, and had a crucial role in previous extremist activity²⁷. Such online clusters allow several individual users to self-organize around a common interest²⁷ and they collectively self-police to remove trolls, bots and adverse opinions. Some people find it attractive to join a cluster that promotes hate because its social structure reduces the risk of being trolled or confronted by opponents. Even on platforms that do not have formal groups, quasi-groups can be formed (for example, Telegram). Although Twitter has allowed some notable insights²⁶, we do not consider it here as its open-follower structure does not fully capture the tendency of humans to form into tight-knit social clusters (such as VKontakte groups) in which they can develop thoughts without encountering opposition. Our online cluster search methodology generalizes that previously described²⁷ to multiple social media platforms and can be repeated for any hate topic (see Methods for full details).

The global hate ecology that we find flourishing online is shown in Fig. 1a, b. The highly interconnected network-of-networks²⁸⁻³⁰ mixes hate narratives across themes (for example, anti-Semitic, anti-immigrant, anti-LGBT+), languages, cultures and platforms. This online mixing manifest itself in the 2019 attack in Christchurch: the presumed shooter was Australian, the attack was in New Zealand, and the guns carried messages in several European languages on historical topics that are mentioned in online hate clusters across continents. We uncover hate clusters of all sizes-for example, the hate-cluster distribution for the ideology of the Ku Klux Klan (KKK) on VKontakte has a high goodness-of-fit value for a power-law distribution (Extended Data Fig. 1). This suggests that the online hate ecology is self-organized, because it would be almost impossible to engineer this distribution using top-down control. The estimated power-law exponent is consistent with a sampling of anti-western hate clusters as well as the online ecology of financial fraud²¹, suggesting that our findings and policy suggestions can help to tackle a broader class of illicit online behaviours^{21,22}.

We observe operationally independent platforms—that are also commercial competitors—becoming unwittingly coupled through dynamical, self-organized adaptations of the global hate-cluster networks. This resilience helps the hate ecology to recover quickly after the banning of single platforms. The three types of adaptation bridging VKontakte

¹Physics Department, George Washington University, Washington, DC, USA. ²Elliot School of International Affairs, George Washington University, Washington, DC, USA. ³Physics Department, University of Miami, Coral Gables, FL, USA. ⁴Computer Science Department, University of Miami, Coral Gables, FL, USA. *e-mail: neiljohnson@gwu.edu

RESEARCH LETTER

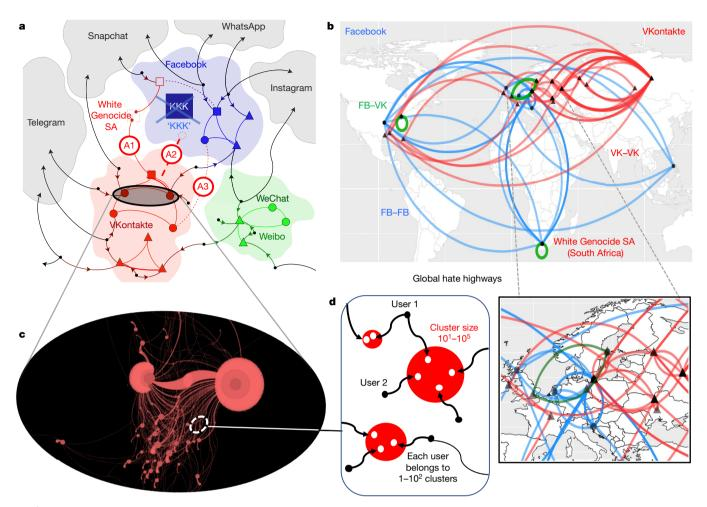


Fig. 1 | **Global ecology of online hate clusters. a**, Schematic of resilient hate ecology that we find flourishing online, mixing hate narratives, languages and cultures across platforms. A1, A2 and A3 denote three types of self-organized adaptation that we observe that quickly build new bridges between otherwise independent platforms (see main text). We focus on Facebook (FB) and VKontakte (VK) clusters, shown as large blue and red symbols, respectively; different shapes represent different hate narratives. Undirected (that is, no arrowhead) coloured link between two hate clusters indicates a strong two-way connection. Small black circles indicate users, who may be members of 1, 2, 3...hate clusters; directed (that is, with arrowhead) link indicates that the user is a member of that hate cluster. **b**, Placing hate clusters at the location of their activity (for example, 'Stop

White Genocide in South Africa' (SA)) reveals a complex web of global hate highways built from these strong inter-cluster connections. Only the basic skeleton is shown. Bridges between Facebook and VKontakte (for example, A1, A2 and A3 in **a**) are shown in green. When the focus of a hate cluster is an entire country or continent, the geographical centre is chosen. Inset shows dense hate highway interlinkage across Europe. **c**, Microscale view of actual KKK hate-cluster ecosystem. The ForceAtlas2 algorithm used is such that the further two clusters are apart, the fewer users they have in common. Hate-cluster radii are determined by the number of members. **d**, Schematic showing synapse-like nature of individual hate clusters.

and Facebook that enabled hate to re-enter Facebook through the 'back door' are shown in Fig. 1a: (A1) hate-cluster mirroring; (A2) hate-cluster reincarnation; and (A3) direct inter-hate-cluster linkage (see Supplementary Information). We observed A2 after Facebook banned the KKK. An ecology of nearly 60 KKK clusters remained on VKontakte (Fig. 1c) that included posts in Ukrainian. When the Ukrainian government banned VKontakte, the VKontakte-based KKK ecosystem (Fig. 1c) reincarnated KKK cluster(s) back on Facebook, but with "KuKluxKlan" written in Cyrillic, making it harder to catch with English-language detection algorithms. Hence, adaptation A2 enabled the hate ideology to implant cluster(s) with thousands of supporters back into a platform in which it was still banned.

A sample of the hate-cluster network placed on a global map using self-reported location information of each cluster is shown in Fig. 1b. This shows how clusters connect across different continents creating one-step highways for hate content. The Facebook and VKontakte hate bridges occur in Europe, the United States and South Africa, even though VKontakte is often thought of as being local to central Europe. Europe (Fig. 1b, inset) shows a particularly complex hate ecology, which reflects intertwined narratives that cross languages and declared causes—for example, neo-Nazi clusters with membership drawn from the United Kingdom, Canada, United States, Australia and New Zealand feature material about English football, Brexit and skinhead imagery while also promoting black music genres. So although the hate may be pure, the rationale given is not, which suggests that this online ecology acts like a global fly-trap that can quickly capture new recruits from any platform, country and language, particularly if they do not yet have a clear focus for their hate.

Our mathematical model in Fig. 2 predicts additional resilience and its negative consequences for the current battle against online hate. It considers the fairly common observation in our data of a ring of c connected hate clusters within a given platform (for example, platform 1, see Extended Data Fig. 2). In our model, each hate cluster is attempting to spread its hate material to other clusters in the ring through links such as A1, A2 and/or A3 (Fig. 1a), but incurs a cost R when its material passes between platforms 1 and 2 because of the risk of sanctions on platform 2 (Facebook is better policed). We assume a probability q of a given hate cluster on platform 1 sending its hate material on a path

via platform 2. The following formula, derived in the Supplementary Information, then gives the cluster-averaged value of the shortest path (that is, the average length of the hate highway)³⁰ between the *c* hate clusters on platform 1:

$$\overline{\ell} = \frac{R(R-1)}{2(c-1)} + \frac{(1-q)^{c-R}[3+q(c-2-R)]}{q^2(c-1)} + \frac{q[2-2R+2c-q(R-1)(R-c)]-3}{q^2(c-1)}$$
(1)

Figure 2b shows $\overline{\ell}$ as a function of the number of links ρ between platforms 1 and 2 ($\rho = cq$ with *c* fixed) when *R* increases linearly with ρ , which is consistent with more links carrying more risk. The minimum in $\overline{\ell}$ has an important negative consequence. Suppose platform 2 finds a large number of hate links ρ from 1, and manages to find some and shut them down, hence reducing ρ . It can inadvertently decrease the average shortest path $\overline{\ell}$ between hate clusters on platform 1 (for example, VKontakte), hence accelerating how hate content gets shared within platform 1. The existence of several operationally independent platforms (Fig. 2a) with their own moderators and no coordinated cross-platform policing gives rise to a further resilience: our mathematical model (see Supplementary Information) shows that sections of the less policed platforms can then become isolated, creating spontaneous 'dark pools' of hate highways (dark region in Fig. 2a).

Further resilience at the micro level occurs in the form of rapid rewiring and self-repair that mimics covalent bonding from chemistry, in apparent response to real-world events (Fig. 3). The ecology of the KKK on VKontakte (Fig. 3a) rewired around accusations just after the school shooting in Parkland, Florida. We do not know of any evidence that these clusters were involved, but news reports discussed the presumed shooter's interest in the KKK, and its themes and symbols, hence these clusters probably worried about increased scrutiny. Links like chemical bonds quickly form between KKK hate clusters in a bottom-up, self-organized way. This adaptive evolutionary response helps the decentralized KKK ideological organism to protect itself by bringing together previously unconnected supporters. The network is presented on a larger scale in Fig. 3b, with the bonding density of common users clearly visible (white cloud between the green clusters). We also see this same bonding (Fig. 3c) emerge in the response of anti-western jihadist hate groups in 2015 when the leader of the Islamist terrorist group ISIS was reportedly injured in an air strike. We speculate that this covalent bonding is a general adaptive mechanism for online hate, and maybe for other illicit activities.

These insights suggest a matrix of interventions (Fig. 4 and Extended Data Fig. 3) according to the preferred top-down versus bottom-up approach on a given platform and the legal context in a given country. Each policy can be adopted on a global scale simultaneously by all platforms without them needing to share sensitive information. Policy 1 reduces the number of large hate clusters. One might assume that this can be achieved by banning the largest clusters, but the approximate power-law distribution of the size of the hate cluster means that others of similar size will quickly replace them. Instead, policy 1 exploits the underlying self-organizing mechanism by which large clusters form from smaller ones: large clusters can hence be reduced by first banning smaller clusters, with the advantage that smaller clusters are more numerous and easier to find. Policy 2 randomly bans a small fraction of individual users across the online hate population. Choosing a small fraction lowers the risk of multiple lawsuits, and choosing randomly serves the dual role of lowering the risk of banning many from the same cluster, and inciting a large crowd. Policy 3 exploits the selforganized nature of the system by setting clusters against each other in an organic, hands-off way- akin to a human's immune system. Our data show that there are a reasonable number of active anti-hate users online. Platform managers can encourage anti-hate users to form clusters, for example, through artificial anti-hate accounts as

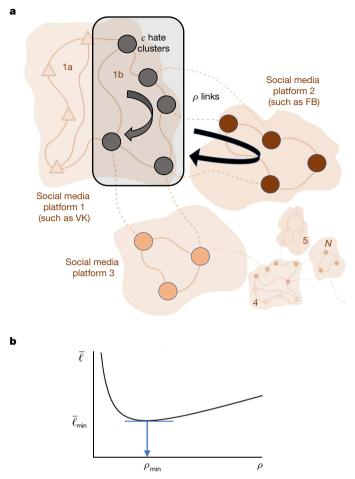


Fig. 2 | Mathematical model showing resilience of hate-cluster ecology. a, Connected hate clusters from Fig. 1a, trying to establish links from a platform such as VKontakte (subset 1b) to a better-policed platform such as Facebook (platform 2), run the risk (cost R) of being noticed by moderators of Facebook and hence sanctions and legal action. Because more links creates more visibility and hence more risk, we assume that the cost of accessing platform 2 from platform 1 is proportional to the number of links, ρ . **b**, Mathematical prediction from this model (equation (1)) shows that the average shortest path $\overline{\ell}$ between hate clusters in VKontakte (subset 1b) has a minimum $\overline{\ell}_{\min}$ as a function of the number of links ρ into platform 2 (Facebook). For any reasonably large number of inter-platform links $\rho > \rho_{\min}$, our theory predicts that the action of platform 2 (such as Facebook) to reduce the number of links ρ will lead to an unwanted decrease in the average shortest path $\overline{\ell}$ as ρ decreases towards ρ_{\min} . In addition, as the universe of social media expands in the future to many interconnected platforms, as shown schematically in a, our theory predicts that the combined effect of having independent moderators on each platform will be to create spontaneous dark pools of hate (dark region in a).

a nucleating mechanism, which then engage in narrative debate with online hate clusters. Online hate-cluster narratives can then be neutralized with the number of anti-hate users determined by the desired time to neutralization. Policy 4 can help platforms with multiple, competing hate narratives. In our data, some white supremacists call for a unified Europe under a Hitler-like regime, and others oppose a united Europe. Similar in-fighting exists between hate clusters of the KKK movement. Adding a third population in a pre-engineered format then allows the hate-cluster extinction time to be manipulated globally (Extended Data Fig. 3).

Limitations to our study include the fact that we cannot yet include all platforms because of a lack of public access. Also, our quantitative analysis is highly idealized in order to generate quantitative answers. Although not intended to capture the complications of any specific realworld setting, the benefit of the modelling approaches in Figs. 2a and 4




Fig. 3 | **Adaptive dynamics of online hate at the microscale. a**, The KKK ecosystem on VKontakte before and after the school shooting in Parkland, Florida, on 14 February 2018. During subsequent weeks, rapid microscale rewiring due to individual cluster-joining initiated 'bonds' between previously distinct KKK clusters. For clarity, only users (white circles) that change status in the next time step are shown, otherwise the image would be as dense as in **b**. Larger red nodes are clusters that are closed (that is, closed VKontakte groups), green nodes are open (that is, open VKontakte groups). Yellow links mean the user will leave cluster between day *t* and day t + 1, meaning that link will disappear. Blue links mean user joins cluster on day *t*. **b**, Full KKK ecology on VKontakte after the shooting in Parkland, showing a strong 'bond' between the largest KKK clusters. **c**, Remarkably similar bonding suddenly emerges in anti-western (jihadi)

hate-cluster ecology around 18 March 2015, a few days after a coalition strike appears to have wounded ISIS leader Abu Bakr al-Baghdadi. This coincides with rumours immediately circulating among these hate clusters that top ISIS leaders were meeting to discuss who would replace him if he died, suggesting that his injuries were serious. However, none of this become public knowledge in the media—that is, the observed rewiring and self-repair that fuses two clusters into one (that is, two disappeared, shown yellow, and one appeared, shown as blue) is a self-organized, adaptive response of the online hate system. Although **b** mimics electronic covalent bonding, **c** is a more extreme version of bonding more akin to nuclear fusion. The ForceAtlas2 algorithm used to plot **b** and **c** is such that the further two clusters are apart, the less users they have in common.

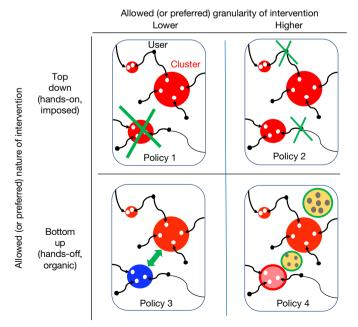


Fig. 4 | **Policy matrix from our findings.** Descriptions of policies 1–4 are supplied in the main text, and each policy intervention is shown in green. The best policy for a given setting can be chosen according to the required balance between legally allowed (preferred) granularity and the legally allowed (preferred) nature of intervention.

is that the output is precisely quantified, reproducible and generalizable, and can therefore help to frame policy discussions as well as probe what-if intervention scenarios. Our findings can also shed light on how illicit networks operate under similar pressures—that is, networks that similarly need to remain open enough to find new recruits yet hidden enough to avoid detection^{21,22}.

Online content

Any methods, additional references, Nature Research reporting summaries, source data, extended data, supplementary information, acknowledgements, peer review information; details of author contributions and competing interests; and statements of data and code availability are available at https://doi.org/10.1038/s41586-019-1494-7.

Received: 8 January 2019; Accepted: 24 July 2019; Published online: 21 August 2019

- The UK Home Affairs Select Committee. Hate Crime: Abuse, Hate and Extremism Online. session 2016–17 HC 609 https://publications.parliament.uk/pa/ cm201617/cmselect/cmhaff/609/609.pdf (2017).
- 2. Patrisse Cullors. Online Hate Is A Deadly Threat https://edition.cnn.
- com/2018/11/01/opinions/social-media-hate-speech-cullors/index.html (2017).
 Beirich, H., Hankes, K., Piggott, S., Schlatter, E. & Viets, S. *The Year in Hate and Extremism* https://www.splcenter.org/fighting-hate/intelligence-report/2017/
- year-hate-and-extremism (2017).
 Hohmann, J. Hate Crimes Are a Much Bigger Problem than Even the New FBI Statistics Show https://www.washingtonpost.com/news/powerpost/paloma/ daily-202/2018/11/14/daily-202-hate-crimes-are-a-much-bigger-problemthan-even-the-new-fbi-statistics-show/5beba5bd1b326b39290547e2/?u tm_term=.e203814306e8 (2018).
- Reitman, J. U.S. Law Enforcement Failed to See the Threat of White Nationalism. Now they Don't Know How to Stop It https://www.nytimes.com/2018/11/03/ magazine/FBI-charlottesville-white-nationalism-far-right.html (2018).



- Southern Poverty Law Center (SPLC). Extremist Groups https://www.splcenter. org/fighting-hate/extremist-files/groups (2018).
- John, A. et al. Self-harm, suicidal behaviours, and cyberbullying in children and younG people: systematic review. J. Med. Internet Res. 20, e129 (2018).
- Berman, M. Prosecutors Say Accused Charleston Church Gunman Self-Radicalized Online https://www.washingtonpost.com/news/post-nation/wp/2016/08/22/ prosecutors-say-accused-charleston-church-gunman-self-radicalizedonline/?utm_term=.4f17303dffd4 (2016).
- Pagliery, J. The Suspect in Congressional Shooting Was Bernie Sanders Supporter, Strongly Anti-Trump http://www.cnn.com/2017/06/14/homepage2/ james-hodgkinson-profile/index.html (2017).
- Yan, H., Simon, D. & Graef, A. Campus Killing: Suspect is a Member of 'Alt-Reich' Facebook Group http://www.cnn.com/2017/05/22/us/university-of-marylandstabbing/index.html (2017).
- Amend, A. Analyzing a Terrorist's Social Media Manifesto: the Pittsburgh Synagogue Shooter's Posts on Gab https://www.splcenter.org/ hatewatch/2018/10/28/analyzing-terrorists-social-media-manifestopittsburgh-synagogue-shooters-posts-gab (2018).
- Gill, P. & Corner, E. in *Terrorism Online: Politics, Law, Technology* (eds Jarvis, L. et al.) Ch. 1 (Routledge, 2015).
- Gill, P. et al. Terrorist use of the internet by the numbers quantifying behaviors, patterns, and processes. *Criminol. Public Pol.* 16, 99–117 (2017).
- 14. Gill, P. Lone Actor Terrorists: A Behavioral Analysis (Routledge, 2015).
- Gill, P., Horgan, J. & Deckert, P. Bombing alone: tracing the motivations and antecedent behaviors of lone-actor terrorists. *J. Forensic Sci.* 59, 425–435 (2014).
 Schuurman, B. et al. End of the lone wolf: the typology that should not have
- Schulman, B. et al. End of the fore work, the typology that should not have been. Stud. Conflict Terrorism 42, 771–778 (2017).
 Panin, A. & Smith, L. Russian Students Targeted as Recruits by Islamic State
- https://www.bbc.co.uk/news/world-europe-33634214 (2015).
- Foster, M. The Racist Online Abuse of Meghan Markle Has Put Royal Staff on High Alert https://www.cnn.com/2019/03/07/uk/meghan-kate-social-media-gbrintl/index.html (2019).
- Wakefield, J. Christchurch Shootings: Social Media Races to Stop Attack Footage https://www.bbc.com/news/technology-47583393 (2019).

- O'Brien, S. A. Moderating the Internet is Hurting Workers https://www.cnn. com/2019/02/28/tech/facebook-google-content-moderators/index.html (2019).
- KrebsOnSecurity. Deleted Facebook Cybercrime Groups Had 300,000 Members https://krebsonsecurity.com/2018/04/deleted-facebook-cybercrime-groupshad-300000-members/ (2019).
- Wong, J. C. Anti-Vaxx Mobs: Doctors Face Harassment Campaigns on Facebook https://www.theguardian.com/technology/2019/feb/27/facebook-anti-vaxxharassment-campaigns-doctors-fight-back (2019).
- Martínez, A. G. Want Facebook to Censor Speech? Be Careful What You Wish For https://www.wired.com/story/want-facebook-to-censor-speech-be-carefulwhat-you-wish-for/ (2018).
- Stanley, H. E. Introduction to Phase Transitions and Critical Phenomena (Oxford Univ. Press, 1988).
- Hedström, P., Sandell, R. & Stern, C. Meso-level networks and the diffusion of social movements. *Am. J. Sociol.* **106**, 145–172 (2000).
- Grinberg, N., Joseph, K., Friedland, L., Swire-Thompson, B. & Lazer, D. Fake news on Twitter during the 2016 U.S. presidential election. *Science* 363, 374–378 (2019)
- Johnson, N. F. et al. New online ecology of adversarial aggregates: ISIS and beyond. Science 352, 1459–1463 (2016).
- Havlin, S., Kenett, D. Y., Bashan, A., Gao, J. & Stanley, H. E. Vulnerability of network of networks. *Eur. Phys. J. Spec. Top.* 223, 2087 (2014).
- Palla, G., Barabási, A. L. & Vicsek, T. Quantifying social group evolution. Nature 446, 664–667 (2007).
- Jarrett, T. C., Ashton, D. J., Fricker, M. & Johnson, N. F. Interplay between function and structure in complex networks. *Phys. Rev. E* 74, 026116 (2006).

Publisher's note: Springer Nature remains neutral with regard to jurisdictional claims in published maps and institutional affiliations.

© The Author(s), under exclusive licence to Springer Nature Limited 2019

METHODS

Our online cluster search methodology is a direct generalization of that previously described²⁷, but now looking at several social media platforms. It can be repeated for any hate topic, but we focus here on extreme right-wing hate because it is prevalent globally and has been linked to many recent violent real-world attacks. We observe many different forms of hate that adopt similar cross-platform tricks. Whether a particular cluster is strictly a hate philosophy, or simply shows material with tendencies towards hate, does not alter our main findings. Our research avoids the need for any information about individuals, just as information about a specific molecule of water is not needed to describe the bubbles (that is, clusters of correlated molecules) that form in boiling water. Our hate-cluster network analysis starts from a given hate cluster 'A' and captures any hate cluster 'B' to which hate cluster A has shared an explicit cluster-level link, and vice versa from B to A (see Supplementary Information).

We also developed software to perform this process automatically and, after cross-checking the findings with our manual list, were able to obtain approximately 90% consistency between the manual and automated versions. Each day, we iterated this process until the search led back to hate clusters that were already in the list. For the global hate network, we identified 768 nodes (that is, hate clusters) and 578 edges. This is larger than the number of clusters obtained in the previous study²⁷ of anti-western hate (specifically, pro-ISIS aggregates, which numbered a few hundred on VKontakte). But the fact it is of similar magnitude suggests that the process by which billions of users cluster globally online into hate communities is such that it produces hundreds of clusters—not tens of thousands but also not ten or so.

Although we observe some hate clusters with connections to clusters outside such a subset, these tend to lead down rabbit holes into pornography and other illicit material, so we ignore them. Hence, although this is 'big data' in terms of there being approximately 1 million hate-driven individuals globally, the number of clusters into which they form is rather small. For the global hate-cluster network, the numbers of each type of link and node (cluster) are as follows. For the edges, Facebook–Facebook = 64 (11.1%); Facebook–VKontakte = 12 (2.1%); VKontakte–VKontakte = 502 (86.8%). For the nodes (clusters): Facebook = 26 (3.4%); VKontakte = 742 (96.6%). For the example subset on the world map in Fig. 1b: for the edges, Facebook–Facebook = 36 (35.3%); Facebook–VKontakte = 6 (5.9%); VKontakte–VKontakte = 38 (73.1%). The details behind Fig. 2 are provided in the Supplementary Information and build on the previous study³⁰. For the

calculations of policy modelling (see Supplementary Information), our results in Extended Data Fig. 3 were generated for populations of size 1,000-10,000, but similar results and conclusions emerge for any large number: the calculated effects of policies 1-4 are universal in that they do not depend on the specific numbers chosen. For just the KKK cluster dataset on VKontakte in Figs. 1c and 3, there are 50-60 distinct clusters at any one time, with a total of around 10,000 individuals from across the globe as followers. We include an explicit study of KKK clusters purely because KKK ideology is classified as hate by the Anti-Defamation League and the Southern Poverty Law Center. Its unique name and well-defined symbols make it easy to classify. Whether a particular cluster is strictly a hate philosophy, or instead shows material with tendencies towards hate, does not alter our main findings. The largest cluster has just over 10,000 followers and the smallest has fewer than 10, hence there is a very broad distribution. As shown in Extended Data Fig. 1a, the distribution of cluster sizes (that is, the number of followers) is consistent with a power law with a very high goodness-of-fit value of P = 0.92. Reporting summary. Further information on research design is available in the Nature Research Reporting Summary linked to this paper.

Data availability

The dataset is provided as Source Data. The open-source software packages Gephi and R were used to produce the networks in the figures. No custom software was used.

Acknowledgements N.F.J. is supported by US Air Force (AFOSR) grant FA9550-16-1-0247.

Author contributions All authors contributed to the research design, the analysis and writing the paper.

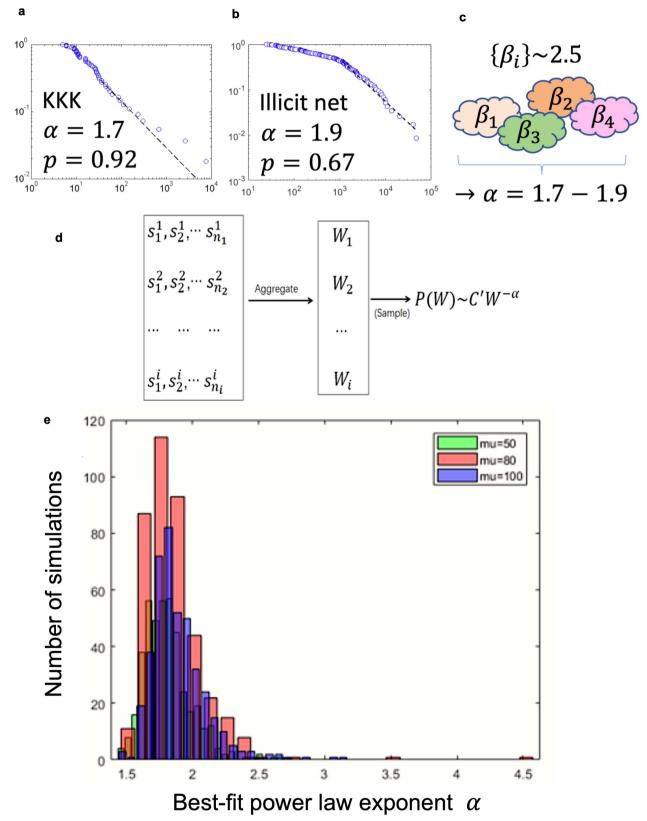
Competing interests The authors declare no competing interests.

Additional information

Supplementary information is available for this paper at https://doi. org/10.1038/s41586-019-1494-7.

Correspondence and requests for materials should be addressed to N.F.J. **Peer review information** *Nature* thanks Paul Gill, Nour Kteily and the other, anonymous, reviewer(s) for their contribution to the peer review of this work. **Reprints and permissions information** is available at http://www.nature.com/ reprints.

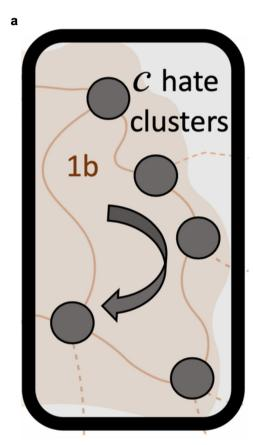
LETTER RESEARCH



Extended Data Fig. 1 | **Power laws. a, b**, Power laws for the KKK ecology (a) and the ecology of illicit financial activities (b). Their power-law exponents (α) are similar in **a** and **b**, and also consistent with **c. c**, The results from aggregating data from different thematic subsystems, each of which has a power-law distribution with an exponent (β_i) distributed around 2.5. **d**, Summary of the simulation procedure. *N* power-law

distributions are created with a power-law exponent distributed around 2.5. Power-law exponents were then sampled, followed by a power-law test. **e**, Distribution of the resulting power-law exponents from this simulation procedure, for different values of the mean number of points in the underlying distributions (mu values). The resulting power law exponents α are centred near 1.7, as observed in **a** and **b**.

RESEARCH LETTER

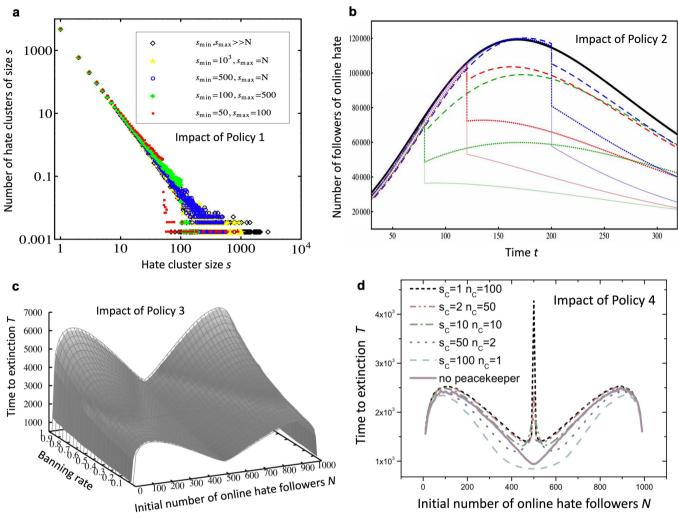


b

1

inkerinma		
russian_library	alterright	
nordics	eastern_orthodox_memes	
p.league	zentropa_russland	
cathrine_becker	province_of_beauty	
nsmmedia	ortodosso	
magnahungaria	public136025750	
rp4narodow	bdm_reich	
public33876735	w_willrich	
altfa_galraich	p_inkbeauty	
north_russ		
id448809778	decomunization	
public37877005	orientalist_notes	
pravaya_ideya	anarh_traditio	
public_confederation	aryans1	
right_fem	public91187741	
estadonovo	public136023649	
pkulygin2014	redneckdiary	
id473369757	id473433555	
rasantro	public121167219	
huey_long	odal23	
nation_francais	est_eur	
skandinavisk_kunst	o_n_r	
litowska jazemlia		
duce_fascismo	silver_pub	
kukluxklanrus	schonvolk	
id364629828	wilhelm_petersen	
id84274433	historia 88	
funnyleftists	public130524544	
caudillo_franquismo	club22090846	
right_rhetorica	theutopianhuman	
vekslovensko	european_pride	
occdissent	anagennisi	
club162518492	right_katarsis	
public156012371	belogvardeets.russian	
id492996326	filthydeg	
great_and_sovereign	brownfolder	
zai_krol		
nord_znakomstva	horthy_is_god	
rahowa_today1	horthy_miklos	
prodefamationleague	intermariumm	
hgraves	rasokra	
anklavist		

Extended Data Fig. 2 | **Cluster loop. a**, Cluster loop from Fig. 2. **b**, Example of a loop of clusters.



Extended Data Fig. 3 | **Predicted policy effects. a**, The effects of policy 1, with on average more than 550 widely spaced time steps for $\tau = 10$ and $N = 10^4$. If the size of an aggregate remains within the range s_{\min} to s_{\max} for a particular time period τ , that aggregate then fragments. **b**, The effects of policy 2. Colours represent different intervention starting times (t_1) in units of days (vertical grey lines): green $t_1 = 80$, red $t_1 = 120$, blue $t_1 = 200$. Line types represent different percentages of individuals randomly removed (that is, banned) at time t_1 : dashed line 10%, dotted line

30%, solid line 50%. **c**, Results for policy 3 of the time to extinction (*T*) as a function of the initial population partition (N + P = 1,000 fixed, with *N* being the initial size of the hate population and *P* being the initial size of the anti-hate population) and the banning rate of the platform, from numerical simulations and also analytic theory. **d**, Policy 4 shows effect of different allocations of 100 peacekeepers in the hate-cluster versus anti-hate-cluster scenario. n_c is the number of clusters of peacekeepers (that is, individuals of type C) that have size s_c .

natureresearch

Corresponding author(s): Neil Johnson

Last updated by author(s):

2019-6-26

Reporting Summary

Nature Research wishes to improve the reproducibility of the work that we publish. This form provides structure for consistency and transparency in reporting. For further information on Nature Research policies, see <u>Authors & Referees</u> and the <u>Editorial Policy Checklist</u>.

Please do not complete any field with "not applicable" or n/a. Refer to the help text for what text to use if an item is not relevant to your study. For final submission: please carefully check your responses for accuracy; you will not be able to make changes later.

Statistics

For	all statistical analyses, confirm that the following items are present in the figure legend, table legend, main text, or Methods section.
n/a	Confirmed
\times	The exact sample size (n) for each experimental group/condition, given as a discrete number and unit of measurement
\times	A statement on whether measurements were taken from distinct samples or whether the same sample was measured repeatedly
\times	The statistical test(s) used AND whether they are one- or two-sided Only common tests should be described solely by name; describe more complex techniques in the Methods section.
\times	A description of all covariates tested
\times	A description of any assumptions or corrections, such as tests of normality and adjustment for multiple comparisons
\times	A full description of the statistical parameters including central tendency (e.g. means) or other basic estimates (e.g. regression coefficient) AND variation (e.g. standard deviation) or associated estimates of uncertainty (e.g. confidence intervals)
\times	For null hypothesis testing, the test statistic (e.g. <i>F</i> , <i>t</i> , <i>r</i>) with confidence intervals, effect sizes, degrees of freedom and <i>P</i> value noted Give <i>P</i> values as exact values whenever suitable.
\times	For Bayesian analysis, information on the choice of priors and Markov chain Monte Carlo settings
\times	For hierarchical and complex designs, identification of the appropriate level for tests and full reporting of outcomes
\times	Estimates of effect sizes (e.g. Cohen's <i>d</i> , Pearson's <i>r</i>), indicating how they were calculated

Our web collection on statistics for biologists contains articles on many of the points above.

Software and code

Policy information at	bout availability of computer code	
Data collection	The data was all collected from entirely publicly accessible information on the Internet. This entirely public data required to reproduce the results in Figs. 1-4 will be deposited online at the Nature website upon acceptance for publication.	
Data analysis	No custom or commercial software was used. The software used to plot the data and analyze it, comes from the Open Source software Gephi and R which is freely available.	

For manuscripts utilizing custom algorithms or software that are central to the research but not yet described in published literature, software must be made available to editors/reviewers. We strongly encourage code deposition in a community repository (e.g. GitHub). See the Nature Research guidelines for submitting code & software for further information.

Data

Policy information about availability of data

All manuscripts must include a data availability statement. This statement should provide the following information, where applicable:

- Accession codes, unique identifiers, or web links for publicly available datasets
- A list of figures that have associated raw data
- A description of any restrictions on data availability

The data required to reproduce the results in Figs. 1-4 will be deposited online at the Nature website upon acceptance for publication.

Field-specific reporting

Please select the one below that is the best fit for your research. If you are not sure, read the appropriate sections before making your selection.

Life sciences

Behavioural & social sciences

Ecological, evolutionary & environmental sciences

Behavioural & social sciences study design

All studies must disclose on these points even when the disclosure is negative.

Study description	We analyzed freely available public information on the Internet.
Research sample	As described in the paper, we collected information about clusters and kept moving to the next cluster until we returned to the same clusters. In this sense, our data is not a sample.
Sampling strategy	Our data is not a sample. We focus on Facebook and VKontakte, as stated in the paper. We collected information about clusters and kept moving to the next cluster until we returned to the same clusters. In this sense, our data is not a sample.
Data collection	The data was all collected from entirely publicly accessible information on the Internet. The data required to reproduce the results in Figs. 1-4 will be deposited online at the Nature website upon acceptance for publication.
Timing	The data were collected during 2018 and 2017 (Jan 2017 until December 2018).
Data exclusions	We only collected data from Facebook and VKontakte since they are the focus of our study. It is entirely public information.
Non-participation	Not applicable, other than the fact that we did not collect from other platforms such as WhatsApp.
Randomization	Not applicable.

Reporting for specific materials, systems and methods

Methods

We require information from authors about some types of materials, experimental systems and methods used in many studies. Here, indicate whether each material, system or method listed is relevant to your study. If you are not sure if a list item applies to your research, read the appropriate section before selecting a response.

Materials & experimental systems

n/a	Involved in the study	n/a	Involved in the study	
\times	Antibodies	\times	ChIP-seq	
\times	Eukaryotic cell lines	\times	Flow cytometry	
\times	Palaeontology	\times	MRI-based neuroimaging	
\times	Animals and other organisms			
\times	Human research participants			
\times	Clinical data			

This checklist template is licensed under a Creative Commons Attribution 4.0 International License, which permits use, sharing, adaptation, distribution and reproduction in any medium or format, as long as you give appropriate credit to the original author(s) and the source, provide a link to the Creative Commons license, and indicate if changes were made. The images or other third party material in this article are included in the article's Creative Commons license, unless indicated otherwise in a credit line to the material. If material is not included in the article's Creative Commons license and your intended use is not permitted by statutory regulation or exceeds the permitted use, you will need to obtain permission directly from the copyright holder. To view a copy of this license, visit http://creativecommons.org/licenses/by/4.0/

